# Electrical properties of Cadmium oxide /Polyaniline composites

**1. ALEMTEMSU OZUKUM** B.TECH MECHANICAL ENGG. FARAH INSTITUTE OF TECHNOLOGY HYDERABAD, INDIA

2.AOSAMA OZUKUM B.TECH MECHANICAL ENGG. FARAH INSTITUTE OF TECHNOLOGY HYDERABAD, INDIA

**3.C.THROMWA KONYAK** B.TECH MECHANICAL ENGG. FARAH INSTITUTE OF TECHNOLOGY HYDERABAD, INDIA

**4.NOKDIDONG OZUKUM** B.TECH MECHANICAL ENGG.

## ABSTRACT

In the present paper, pure nanocrystalline cadmium oxide compound was synthesized by chemical co-precipitationmethod. The composite of Polyaniline with nanosized cadmium Oxide was prepared by In-situ chemical oxidationpolymerization method with ammonium per sulphate as an oxidant in aqueous hydrochloric acid under constant stirring at  $0-4^{\circ}$  C in presence of Nitrogen atmosphere. The a.c. electrical conductivities as a function of frequency were measured by four two probe technique. Electrical conductivity of composite with 50 % weight of cadmium Oxide is found to be more among all other composites and even than polyaniline. SEM studies showed that there isstrong interaction between polyaniline and nano

sized cadmium Oxide particles.

## Keywords:SEM,CdO,PANI,AC conductivity.

## **1** Introduction

In the 1980s, the invention of a conducting polymer changed the traditional understanding that a

polymer was only an insulator [1]. Their magnetic composites have become extremely attractive becauseof their unique and intriguing properties and promising industrial applications [2], such as electrical and magnetic shielding, nonlinear optics, molecular electronics, electrochemical power sources , Conducting polymers and composites are one of the FARAH INSTITUTE OF TECHNOLOGY HYDERABAD, INDIA

5.PENLANG. P B.TECH MECHANICAL ENGG. FARAH INSTITUTE OF TECHNOLOGY HYDERABAD, INDIA

**6.J.SASI KIRAN** PROF.CSE FARAH INSTITUTE OF TECHNOLOGY HYDERABAD,INDIA

**7.SYED ASLAM** PROF..MECHANICAL ENGG. FARAH INSTITUTE OF TECHNOLOGY HYDERBAD, INDIA

major areas of experimental research ever due to thepossibility to control electrical conductivity of these films from insulating to metallic by doping. A number ofmetal and metal oxide particles have been encapsulated into the conductive polymer to form nanocomposites. The incorporation of metal nanoparticles acts as a conductive junction between PAni resulting in an increase electrical properties of the polyaniline composites [3]. These properties are extremely sensitive to small changes in content, size and shape of the metal nanoparticles incorporated.

drugs , sensors and microwave absorbents The fabrication of MO-Polyaniline is particularly of interest because polyaniline (PANI) is one of the mostimportant conducting polymers with high ease of synthesis, good conductivity, and environmental stability .In this paper, we describe the synthesis of PANI and SbO2 dispersed PANI composite materials throughoxidative polymerization of aniline. As prepared PANI and its SbO2 composite is well characterized by variouscharacterization techniques. a.c conductivity study of the as prepared PANI composite material is also wellstudied for its conducting behavior [4-10].


# 2 Preparation of Polyaniline/ Cadmium oxide nanocomposites

Synthesis of the PANI– CdO nanocomposites was carried out by in-situ polymerization method. Aniline (0.1 M) was mixed in 1 M HCl and stirred for 15 min to form aniline hydrochloride. CdO nanoparticles were added in the mass fraction to the above solution


with vigorous stirring in order to keep the CdO homogeneously suspended in the solution. To this solution, 0.1 M of ammonium persulphate, which acts as an oxidizer was slowly added drop-wise with continuous stirring at 5°C for 4 h to completely polymerize. The precipitate was filtered, washed with deionized water, Acetone, and finally dried in an oven for 24 h to achieve a constant mass. In these way, PANI– CdO nanocomposites containing various weight percentage of CdO (10 %, 20 %, 30 %, 40 %, and 50 %) in PANI were synthesized.

## 3 Result and Discussion SEM

Figure shows depict the uniform distribution of spherical shaped CdO into the polymer matrix, respectively. Figure 3(b) shows the incorporation of CdO nanoparticless synthesized into the polymer matrix. SEM analysis of CdO showed a particle size distribution of about 50-70 nmFrom the SEM image of composite, it is observed that CdO particles are surrounded by polyaniline matrix and hence it appears as agglomerated macromolecules.

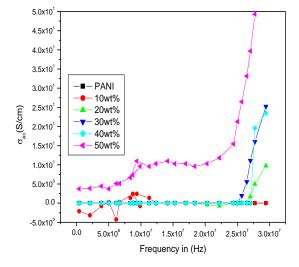


Cdo



cdo /pani nanocomposites

**4 AC Conductivity** 



## ac conductivity of the Pani and Pani/CdO nanocomposites

Figure shows the ac conductivity of the Pani and Pani/CdO nanocomposites as a function of the frequency at room temperature. It is found that there is increase in the conductivity of the nanocomposites for the increase in frequency and this pattern is same for all nanocomposites which obeys the universal power law but, at high frequency region, there is an sudden increase in the conductivity with increase in frequency which is the characteristic property of disordered materials

## Conclusions

In this study PANI/CdO nanocomposites were successfully synthesized by in-situ polymerization method in the presence of CdO nanoparticles. The results of SEM show the formation of the composite and indicate an interaction between PANI and CdO nanoparticles.. The electrical properties of PANI/ CdO nanocomposite are increases with increasing in frequency its because of interaction between metal oxide and PANI. Hence this composite is a promising material for electronic potential and sensing applications.

## References

[1]. Govindraj, N. V. Sastry and A. Venkataraman, Studies on □-Fe2O3-High-Density Polyethylene Composites and their additives, J. Appl. Poly. Sci., 92,2004, 1527-1533.

[2]. Syed Khasim, S.C.Raghvendra, M.Revansiddappa and MVN Ambika Prasad, Synthesis, Characterization and Electrical Properties of Polyaniline/BaTiO3 Composites. Ferroelectrics, 325,2005, 111-116.

[3]. R. Sinha, Outline s of polymer technology, New Delhi:Prentice Hall of India private Limited, (2002).

[4]. M.V.Murugendrappa and M V N Ambika Prasad. Chemical Synthesis Characterization and dc Conductivity of polypyrrole –  $\gamma$  –Fe2O3 composites. J. Appl. Poly. Sci.103, 2007, 2797-2805.

[5]. M.V.Murugendrappa and M V N Ambika Prasad, Dielectric Spectroscopy of polypyrrole  $-\gamma - Fe2O3$  Composites. Materials Research Bull 41, 2006,1364-1371.

[6]. Shankarananda, Arunkumar Lagashetty and Sangshetty Kalyani, Chemical oxidation method for synthesis of Polyaniline-In2O3 Composites, Int. J Engg. Sci (In Press).

[7]. B. Mahesh, S. Basavaraj, S.D. Balaji, V. Shivakumar, A. Lagashetty A. Venkataraman, Preparation and characterization of Polyaniline and Polyaniline-Silver Nanocomposites via interfacial Polymerisation.

[8]. Polymer Composites., 30, 2009, 1668-1677.

[9]. Safenaz M. Reda. and Sheikha M. Al-Ghannam., Synthesis and Electrical Properties of Polyaniline Composite with Silver Nanoparticles, Adv. in Mat. Phy. and Chem., 2012, 2, 75 – 81.

[10]. Pouget J.P., Jozefowicz M.E., Epstein A.J.Tang X. and MacDiarmid A.G., X-ray structure of Polyaniline, Macromol., 1991, 24, 779–789.